

the play inspection company

Annual Inspection

Winchester City Council

Recreation Ground (Cheriton PC)

Westfield Road, Cheriton, Arlesford, Hampshire, SO24 0QH





Unit 5, Glenmore Business Park, Blackhill Road, Poole, Dorset, BH16 6NL t- 01202 590675 e- info@playinspections.co.uk

www. playinspections .co.uk







Inspection Scope for RPII Inspection Methodology

This document outlines the RPII scope for inspections undertaken by the Inspectors listed as Annual Inspectors on the RPII Register of Inspectors when undertaking Indoor Annual, Outdoor Annual, Outdoor Operational and Outdoor Routine inspections.

Inspections are undertaken with reference to the standards listed in this preamble only; where no date for the standard is given it will be the standard that is current at the time of inspection except where overlap periods are granted by the standards committee when standards are updated. The information contained in reports is provided to assist the owner/operator in fulfilling their responsibilities as detailed in the relevant standard. Other standards referenced within the listed standards do not form part of the inspection, unless they are also explicitly listed here.

The following standards are relevant to all installations of equipment that are publicly accessible to users; this includes public parks, pay and play parks, schools, nurseries, public houses, holiday parks, indoor play centres, farm parks etc. All equipment used or employed in publicly accessible areas should meet with the requirements of the relevant standards (listed below):

BS EN 1176 Parts 1, 2, 3, 4, 5, 6, 10 & 11 Playground equipment intended for permanent installation outdoors & indoors.

BS EN 1176 Part 7 - 'Guidance on Installation, Inspection, Maintenance and Operation' (this document gives guidance to the owners/operators of the facility on the installation, inspection, maintenance and operation of playground equipment, excluding ancillary items).

In the United Kingdom the National Foreword forms an important part to the understanding and implementation of the recommendations set out in this document. It clarifies the application of the document within the UK as best practice guidance, as the document has been used since its initial publication. Therefore, in the UK this standard (BS EN 1176 – Part 7) contains no requirements and needs to be read and implemented as guidance, with the use of the term 'shall' therefore becoming a recommendation, as in the term 'should'.

Domestic play equipment falls outside of the scope of BS EN 1176 and has its own standards (BS EN 71 series – Safety of Toys). Where domestic equipment can be identified this will be acknowledged in the report but any comments concerning compliance will follow the requirements and recommendations of BS EN 1176.

When water play items, including spray parks, are inspected any comments concerning compliance within the inspection will refer to BS EN 1176. We have not assessed these against the requirements of BS EN 17232 (Water play equipment and features).

Other equipment that is not clearly identified as unsupervised or domestic (natural play, self-build equipment etc.) will be assessed for compliance with the relevant standard listed below:

- BS EN 15312 Free access multi-sports equipment
- BS EN 14974 Skateparks
- BS EN 16630 Permanently installed outdoor fitness equipment
- BS EN 16899 Parkour equipment (plus RPII/API guidance notes)

Annual and Post Installation inspections will take into consideration compliance with these current standards, and defects related to wear and vandalism. Items not listed in the report have not been included in the inspection. The inspection will cover the playground equipment and the active area (that area which is obviously part of the playground), nominally up to three metres around, the fence line if closer, or other areas as agreed.

Operational inspections only take into consideration defects related to cleanliness, equipment ground clearances, ground surface finishes, exposed foundations, sharp edges, missing parts, excessive wear (of moving parts) structural integrity, wear and vandalism.

Routine visual inspections relate only to the most obvious defects such as broken or missing parts, litter, vandalism and issues created by severe weather conditions (the intention is to identify hazards created by storm damage).

All inspections are non-dismantling, non-destructive and do not include any structural, toxicology or impact assessments defined in the standard; however, the inspector will undertake a manual test for stability and if equipment fails under manual load, or any other hazard is identified as an unacceptable risk, the owner/operator will be notified as soon as practicably possible.

The inspector will access all reasonably accessible equipment and will assess all reasonably accessible parts above the standing surface. Where it is not possible to access parts of the equipment without employing an alternative means of access the report will record the action required by the owner/operator to ensure the continued safe use of the equipment.

Ancillary equipment will be assessed using the inspector's knowledge and experience of the standards named in this document. (Note: Ancillary items are not included in the specific equipment-type parts of the EN 1176 series; hence they are not assessed for compliance with EN 1176 series and are subject to a general safety assessment).

The owner/operator is responsible for the overall safety of the equipment and area.

The inspector will not undertake any of the following works unless specifically agreed in writing at the time of order:

Checking the depth and underlying structural integrity of any surface areas and/or carrying out any testing of the impact attenuating properties of any surfaces; the identification of any corrosion, rot or other deterioration in any apparatus or equipment other than by an external inspection; the inspection of any equipment (or part thereof) that is beneath the playing surface (loose-fill materials may be moved to expose foundations); tightening any bolts, hinges or other fixing devices on any apparatus or equipment; assessing or inspecting any electrical installations contained on any site and/or apparatus and/or equipment; assessing or inspecting any water supplies and/or water features and/or any associated computerised systems (including carrying out any programming); where planting or trees are mentioned in the report no assessments of toxicity, suitability or condition are undertaken – the owner/operator should have suitable inspections provided by a competent person.

The owner/operator should have a 'design risk assessment' provided by the manufacturer/designer of the area for the equipment and location in which the facility is installed.

The operator is responsible for managing risks of their provision and is required by law to carry out a 'suitable and sufficient assessment' of the risks associated with a site or activity. This inspection shall be considered as contributing to the operator's discharge of this responsibility.

The details contained within the report are a snapshot of the condition at the time of inspection only and subsequent events may affect the condition of the facility. Suggested remedial actions are based on the knowledge and experience of the inspector and/or that of the inspection company. The owner/operator should always seek the advice of the manufacturer or a competent person when undertaking repairs and/or modifications to equipment.

A full copy of the Play Inspection Company Ltd. Terms & Conditions is available on our website (www.playinspections.co.uk)

The operator is responsible for following the guidance of the relevant standards. The standards give guidance on the installation, inspection, maintenance and operation of the various types of facilities. The inspection guidance is listed in Table 1, with an indication of which parts will be included in an RPII Annual or Post-Installation Inspection. The relevant standards also contain additional parts which the operator should follow.

| Inspection recommendations of relevant standards Refer to relevant standards for full text | Annual Main | RPII Annual/ Post Installation Inspection |
|---|--------------|--|
| 6.1 d) Overall levels of safety of equipment (see note 1) | \checkmark | ✓ [1] |
| 6.1 d) Overall levels of safety of foundations (see note 1) | \checkmark | V [1] |
| 6.1 d) Overall levels of safety of playing surfaces (see note 2) | \checkmark | ✓ [2] |
| 6.1 d) Compliance with the relevant parts of the standard and or risk assessment (see note 3) | ~ | V [3] |
| 6.1 d) Effects of weather | \checkmark | |
| 6.1 d) Presence of rot, decay or corrosion (see note 1) | \checkmark | V [1] |
| 6.1 d) Assessment of repairs made or added or replaced components (see note 4) | \checkmark | [4] |
| 6.1 d) Excavation or dismantling/additional measures | \checkmark | × |
| 6.2.1 Assessment of glass reinforced plastics (see note 5) | \checkmark | V [5] |
| 6.2.1 Inspection of one post equipment (see note 1) | \checkmark | ✓ [1] |
| 6.2.4 Undertaking the Operators inspection protocol | \checkmark | × |

NB: The clause numbers in table 1 are taken from BS EN 1176 - Part 7:2020. The content is equally applicable to all other relevant standards listed herein. Playgrounds contain a range of equipment from different manufacturers and installed over a number of years; operators should implement any guidance provided by the manufacturer. Item specific detail is not readily available to RPII Playground Inspectors, whose report contributes to the operator's overall Annual Main Inspection as detailed in the relevant standards.

[1] A manual test only is undertaken for stability. Wear and instability are only detectable where readily apparent without dismantling or destruction and without the use of tools, excavation or specialist equipment. Rot and corrosion are tested or with a hammer and/or steel rod. Decay in timber may exist which can only be found with specialist equipment.

[2] Only the visible condition and dimensional compliance of surface extent is considered. Neither testing of impact attenuating properties nor measurement of the thickness of bound surfaces are undertaken on RPII annual inspections.

[3] The inspection assesses compliance where this can be tested on site using manual methods without dismantling, destruction and without the use of tools or specialist equipment.

[4] The operator should use manufacturer's recommended parts, or equivalent. We are unable to verify if such parts have been used, and any subsequent change in quality or performance.

[5] Visible glass fibres will be noted in reports. The operator is responsible for repairs or replacement.

© The Play Inspection Company & the Register of Play Inspectors International 15th September 2021

Risk Assessment Matrix

| | | | Scores in the report are multiplication factors of Likelihood x Severit | | | x Severity | | |
|--|--|-----|---|----------|--------|------------|--------|-----------|
| | 1 | r — | | | Sev | erity>> | | |
| | Very High probability, if the situation is not addressed an accident is almost certain. | 5 | Very High | VL (5) | L (10) | M (15) | H (20) | VH (25) |
| | High probability an accident is probable without any added factor. | 4 | High | VL (4) | L (8) | M (12) | H (16) | H (20) |
| Likelihood | Moderate probability an incident is foreseeable. | 3 | Moderate | VL (3) | L (6) | L (9) | M (12) | M (15) |
| | Some probability, requires a combination of factors to take place. | 2 | Low | VL (2) | VL (4) | L (6) | L (8) | L (10) |
| | No significant probability; lightning strike, freak accident. | 1 | Very Low | VL (1) | VL (2) | VL (3) | VL (4) | VL (5) |
| | | | I | Very Low | Low | Moderate | High | Very High |
| | THE PLAN | | | 1 | 2 | 3 | 4 | 5 |
| | No injury likely e.g. damaged or soiled clothing, minor grazes Minor injury, laceration or bruising requiring first aid only Injury requiring medical intervention e.g. cuts requiring stitches Serious injury including concussions or fracture of long bones Severe injury involving a potential life changing injury or fatality | | | | | | | |
| <u> </u> | Severity>> | | | | | | | |
| Note 1: The total risk scores included within our reports are a multiplication factor of the calculated Likelihood and Severity of each finding. Both Likelihood and Severity are given a number between 1 - 5 as shown on the matrix above and these two numbers are then multiplied together to give the total risk score that is shown against defects on the report. Total risk scores can be divided in both directions, i.e. a total risk score of 12 could be a Likelihood (3) x Severity (4) or Likelihood (4) x Severity (3). | | | | | | | | |

Note 2: When we inspect we only see a snapshot of the current condition of the equipment. It is the operators responsibility to ensure that there is a continuing level of maintenance to keep the equipment in good working order and the site fit for use.

Equipment has been assessed to the following standards where relevant:

BS EN 1176 Parts 1-11 (Playground equipment and surfacing)

BS EN 14974 (Facilities for users of roller sports equipment)

BS EN 15312 (Free access multi-sports equipment)

BS EN 16899 (Parkour Equipment)

BS EN 16630 (Outdoor Fitness Equipment).



Recreation Ground (Cheriton PC)

Inspection Ref: 2013324

Site Ref: 33741

Inspected: 2-April-2023 - 14:50 by Dom Park

Risk Assessment: 10 Low Risk



Location:

There are no specific notes for this site

Disabled Access:

Some accessible features; an area that presents difficulties to the majority of people with disabilities but in favourable circumstances and certainly in partnership can be accessed.



| Item: | Site General | |
|--------------------------|----------------|---|
| Manufacturer: | Owner/Operator | |
| Surface Type: | N/A | |
| Item Quantity: | 1 | the second se |
| Equipment Compliance: | N/A | |
| Surface Area Compliance: | N/A | |
| Total Findings: | 1 | |

Finding 1

It is recommended that signage, with information including the site address, contact information for maintenance issues and emergency contact details are provided for the facility - Provide in accordance with the recommendations

| 9 - Low Risk | | | |
|--|---------------------|--|--|
| Item: | Gate - Self Closing | | |
| Manufacturer: | I.A.E. Fencing | | |
| Surface Type: | Grass Matrix Tiles | | |
| Item Quantity: | | | |
| Equipment Compliance: | N/A | | |
| Surface Area Compliance: | N/A | | |
| Total Findings: | 2 | | |
| Finding 1 | | Finding 2 | |
| There is a missing fixing and a bracket has slipped out of place with sharp edges - Repair | | The area under the gate has eroded leaving uneven areas, or the concrete foundations exposed, resulting in trip hazards at the entrance/exit to the playground - Reinstate to level with surrounding surfaces | |



6 - Low Risk Item: Fence - Timber & Mesh Infill Manufacturer: Not Identified Surface Type: Grass Item Quantity: 1 Equipment Compliance: N/A Surface Area Compliance: N/A Total Findings: 1 Finding 1 1

There is some evidence of rot in the timber - Monitor for any further deterioration and replace as required

8 - Low Risk Item: Bench Not Identified Manufacturer: Surface Type: Grass Item Quantity: 2 **Equipment Compliance:** N/A Surface Area Compliance: N/A 5 **Total Findings:** Finding 1 Finding 2 The foundations are exposed - Reinstate surrounding The area around the item has eroded and may become surfaces to cover the foundations slippery - Reinstate eroded area Finding 3 Finding 4 There is algae or moss on the surface of the equipment -There is some strimmer / machinery damage apparent on Clean and treat appropriately the posts, this can penetrate the preservative applied to the timber and accelerate the rotting process - Monitor for any deterioration (rot) and replace as required Finding 5 There is some evidence of rot in the timber - Monitor for any further deterioration and replace as required



| Item: | Bench | |
|--------------------------|----------------|--|
| Manufacturer: | Not Identified | |
| Surface Type: | Grass | |
| Item Quantity: | 3 | |
| Equipment Compliance: | N/A | |
| Surface Area Compliance: | N/A | |
| Total Findings: | 1 | |

The area around the item has eroded and may become slippery - Reinstate eroded area

🕜 8 - Low Risk

| Item: | Picnic Table |
|--------------------------|----------------|
| Manufacturer: | Not Identified |
| Surface Type: | Grass |
| Item Quantity: | 2 |
| Equipment Compliance: | N/A |
| Surface Area Compliance: | N/A |
| | |
| Total Findings: | 1 |
| | |



Finding 1

The bench/es is/are not securely fixed to the surface and there is some possibility of the item/s tipping or rolling over -Secure to the ground



Not ldentified Manufacturer: Not ldentified Surface Type: Grass Item Quantity: 1 Equipment Compliance: N/A Surface Area Compliance: N/A Total Findings: 1 Finding 1

There are projecting bolt thread(s) present - Remove excess thread length and deburr or provide cap

🔗 8 - Low Risk

| Item: | 1 Bay 2 Seat (Cradle) | |
|---|---------------------------------|---|
| Manufacturer: | Obra | |
| Surface Type: | Grass Matrix Tiles | |
| Item Quantity: | 1 | |
| Equipment Compliance: | No | |
| Surface Area Compliance: | Yes | |
| Total Findings: | 3 | |
| Finding 1 | | Finding 2 |
| The chain openings are in excess of the 8.6mm as recommended by BS EN 1176 - Monitor - No remedial work recommended | | There is some notable evidence of chain wear - Monitor for any further deterioration and replace when 40% worn |
| Finding 3 | | |
| The timber has a number of | splits/shakes or air cracks and | - |
| | II | |

this may affect the stability or allow water ingress which will accelerate the rotting process - Monitor to ensure the splits do not cross through fixing points of the structure and/or cause any instability



😭 9 - Low Risk

| Item: | Crawling Tunnel |
|--------------------------|--------------------|
| Manufacturer: | Obra |
| Surface Type: | Grass Matrix Tiles |
| Item Quantity: | 1 |
| Equipment Compliance: | No |
| Surface Area Compliance: | Yes |
| | |
| Total Findings: | 3 |



Finding 2

There are significant gaps (over 30mm) between the surface and the edging or between the joints in the surface; these are large enough for a small foot to enter - Repair surfacing

the tunnel to the surface below, it has been risk assessed as fit for purpose and no changes are recommended to the design - Monitor - No remedial work recommended **Finding 3**

This design / configuration of tunnel mound is well

established and has been successfully included in large

quantities of playgrounds throughout the UK. Whilst the

design does not fully meet the requirements of BS EN 1176

with regards to falls in excess of 600mm over the edge of

There is some damage to the item - Monitor for any further deterioration and repair as required

😭 6 - Low Risk

Finding 1

| Item: Manufacturer: Surface Type: Item Quantity: | Embankment Slide Obra Grass Matrix Tiles 1 | |
|---|---|--|
| Equipment Compliance: Surface Area Compliance: | No Yes | |
| Total Findings: | 2 | |

Finding 1Finding 2There are gaps opening between the surfacing and the
edging surround or between the joints in the surfacing -
Monitor for any further deterioration and repair as requiredFinding 2The slide start section incline is not in the direction of travel;
it should slope towards the direction of the sliding surface to
meet the requirements of BS EN 1176 Part 3 - Monitor - No
remedial work recommended



| 6 - Low Risk | | |
|--|--------------------|---|
| Item: | Roundabout | |
| Manufacturer: | Obra | |
| Surface Type: | Grass Matrix Tiles | |
| Item Quantity: | 1 | |
| Equipment Compliance: | No | |
| Surface Area Compliance: | Yes | |
| Total Findings: | 3 | |
| Finding 1 | | Finding 2 |
| The bearing is showing signs further deterioration and repl | | The distance between the underside of the roundabout platform and the playing surface is less than 60mm and contravenes the requirements of BS EN 1176 Part 5 which requires that the distance be maintained between 60mm- 110mm for the entire circumference of the roundabout - Monitor - No remedial work recommended |
| Finding 3 | | |
| The falling space overlaps the free space between the roundabout and the tunnel mound / embankment slide in contravention of the requirements of BS EN 1176:2017 Part 1 - Monitor - No remedial work recommended | | |



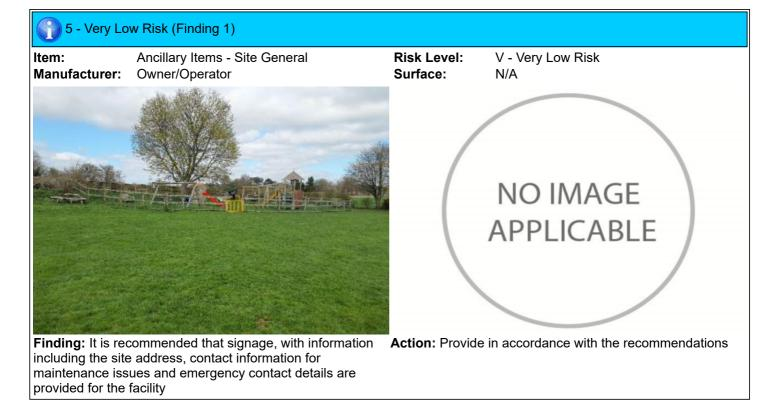
| 6 - Low Risk | | |
|---|---------------------------|--|
| Item: | Multi Play (Junior) | |
| Manufacturer: | Obra | |
| Surface Type: | Grass Matrix Tiles | |
| Item Quantity: | 1 | |
| Equipment Compliance: | No | |
| Surface Area Compliance: | Yes | |
| Total Findings: | 4 | |
| Finding 1 | | Finding 2 |
| The connecting links are in e 12mm and fail the requireme clause 4.2.13, Chains - Moni recommended | | There is some notable evidence of chain wear - Monitor for any further deterioration and replace when 40% worn |
| Finding 3 | | Finding 4 |
| There are unused fixing hole | s - Refer to manufacturer | There are openings leading from platforms in excess of 1.0m in height to steep play elements and no hand supports complying with grip or grasp are provided, in contravention of BS EN 1176 Part 1: 4.2.9.4 - Monitor - No remedial work recommended |




| 10 - Low Risk | | |
|---|---|--|
| Item: | 2 Bay 1 Flat 1 Basket | |
| Manufacturer: | Obra | |
| Surface Type: | Grass Matrix Tiles | |
| Item Quantity: | 1 | Andrew Andrew Andrew Contraction of the Arts |
| Equipment Compliance: | Yes | |
| Surface Area Compliance: Total Findings: | Yes 6 | |
| Finding 1 | | Finding 2 |
| recommend that the joint be | he threaded stud - We would dismantled and checked on a ith manufacturer on whether a | There is/are bolt cap covers missing or damaged on the item - Replace missing or damaged bolt cap covers |
| Finding 3 | | Finding 4 |
| There is some notable evide any further deterioration and | nce of chain wear - Monitor for replace when 40% worn | The swivel joint is worn and requires replacement - Replace |
| Finding 5 | | Finding 6 |
| There is some notable evide any further deterioration and | nce of chain wear - Monitor for replace when 40% worn | The surface has subsided in some areas - Monitor for any further deterioration and repair as required |



Findings information







out of place with sharp edges



8 - Low Risk (Finding 2)



Finding: The area under the gate has eroded leaving uneven areas, or the concrete foundations exposed, resulting in trip hazards at the entrance/exit to the playground

Action: Reinstate to level with surrounding surfaces



6 - Low Risk (Finding 1)

Item: Fences - Fence - Timber & Mesh Infill Manufacturer: Not Identified Risk Level: Surface:





Finding: There is some evidence of rot in the timber

Action: Monitor for any further deterioration and replace as required









6 - Low Risk (Finding 4)

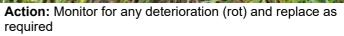
Ancillary Items - Bench Item: Not Identified Manufacturer:



L - Low Risk Grass



Finding: There is some strimmer / machinery damage apparent on the posts, this can penetrate the preservative applied to the timber and accelerate the rotting process



6 - Low Risk (Finding 5)

Item: Manufacturer:

Ancillary Items - Bench Not Identified

Risk Level: Surface:

L - Low Risk Grass



Finding: There is some evidence of rot in the timber

Action: Monitor for any further deterioration and replace as required



8 - Low Risk (Finding 1) Ancillary Items - Bench **Risk Level:** L - Low Risk Item: Not Identified Surface: Manufacturer: Grass Finding: The area around the item has eroded and may Action: Reinstate eroded area become slippery 8 - Low Risk (Finding 1) L - Low Risk Item: Ancillary Items - Picnic Table Risk Level: Manufacturer: Not Identified Surface: Grass

Finding: The bench/es is/are not securely fixed to the surface and there is some possibility of the item/s tipping or rolling over

Action: Secure to the ground



8 - Low Risk (Finding 1) Ancillary Items - Picnic Table **Risk Level:** L - Low Risk Item: Not Identified Surface: Manufacturer: Grass Finding: There are projecting bolt thread(s) present Action: Remove excess thread length and deburr or provide cap 5 - Very Low Risk (Finding 1) V - Very Low Risk Item: Swings - 1 Bay 2 Seat (Cradle) Risk Level: Grass Matrix Tiles Manufacturer: Surface: Obra

Finding: The chain openings are in excess of the 8.6mm as **Action:** Monitor - No remedial work recommended recommended by BS EN 1176



6 - Low Risk (Finding 2)

Item: Swings - 1 Bay 2 Seat (Cradle) Manufacturer: Obra


Risk Level: Surface: L - Low Risk Grass Matrix Tiles



Finding: There is some notable evidence of chain wear

Action: Monitor for any further deterioration and replace when 40% worn






Finding: The timber has a number of splits/shakes or air **Action:** Monitor to ensure the splits do not cross through cracks and this may affect the stability or allow water ingress fixing points of the structure and/or cause any instability which will accelerate the rotting process



8 - Low Risk (Finding 1)

Item:Activity Equipment - Crawling TunnelManufacturer:Obra

Risk Level: Surface: L - Low Risk Grass Matrix Tiles



Finding: This design / configuration of tunnel mound is well **Action:** Monitor - No remedial work recommended established and has been successfully included in large quantities of playgrounds throughout the UK. Whilst the design does not fully meet the requirements of BS EN 1176 with regards to falls in excess of 600mm over the edge of the tunnel to the surface below, it has been risk assessed as fit for purpose and no changes are recommended to the design



9 - Low Risk (Finding 2)

Item:Activity Equipment - Crawling TunnelManufacturer:Obra



L - Low Risk Grass Matrix Tiles



Finding: There are significant gaps (over 30mm) between the surface and the edging or between the joints in the surface; these are large enough for a small foot to enter

6 - Low Risk (Finding 3)

Item:Activity Equipment - Crawling TunnelManufacturer:Obra



Finding: There is some damage to the item

Action: Repair surfacing



Action: Monitor for any further deterioration and repair as required



6 - Low Risk (Finding 1)

Item: Othe Manufacturer: Obra

Other - Embankment Slide



L - Low Risk Grass Matrix Tiles



Finding: There are gaps opening between the surfacing and **Action:** Monitor for any further deterioration and repair as the edging surround or between the joints in the surfacing required

Image: A - Very Low Risk (Finding 2) Item: Other - Embankment Slide Manufacturer: Obra Image: Other - Embankment Slide Risk Level: V - Very Low Risk Grass Matrix Tiles Image: Other - Embankment Slide Risk Level: V - Very Low Risk Grass Matrix Tiles Image: Other - Embankment Slide Risk Level: V - Very Low Risk Grass Matrix Tiles



Finding: The slide start section incline is not in the direction **Action:** Monitor - No remedial work recommended of travel; it should slope towards the direction of the sliding surface to meet the requirements of BS EN 1176 Part 3



6 - Low Risk (Finding 1)

Rotor Play - Roundabout Item: Manufacturer: Obra



Finding: The bearing is showing signs of wear

6 - Low Risk (Finding 2)

Obra

Item:

Manufacturer:

required

Action: Monitor for any further deterioration and replace as

Risk Level: Surface:

L - Low Risk **Grass Matrix Tiles**

L - Low Risk

Grass Matrix Tiles



Rotor Play - Roundabout

Finding: The distance between the underside of the roundabout platform and the playing surface is less than 60mm and contravenes the requirements of BS EN 1176 Part 5 which requires that the distance be maintained between 60mm-110mm for the entire circumference of the roundabout



Action: Monitor - No remedial work recommended

Risk Level:

Surface:



6 - Low Risk (Finding 3)

Rotor Play - Roundabout Item: Manufacturer:



L - Low Risk



Finding: The falling space overlaps the free space between Action: Monitor - No remedial work recommended the roundabout and the tunnel mound / embankment slide in contravention of the requirements of BS EN 1176:2017 Part 1

5 - Very Low Risk (Finding 1)

Item: Activity Equipment - Multi Play (Junior) Manufacturer: Obra

Risk Level: Surface:

V - Very Low Risk Grass Matrix Tiles





Finding: The connecting links are in excess of 8.6mm and less than 12mm and fail the requirements of BS EN 1176 Part 1; clause 4.2.13, Chains

Action: Monitor - No remedial work recommended



6 - Low Risk (Finding 2)


Activity Equipment - Multi Play (Junior) Item: Manufacturer: Obra

Risk Level: Surface:

L - Low Risk



Finding: There is some notable evidence of chain wear



Action: Monitor for any further deterioration and replace when 40% worn



Finding: There are unused fixing holes

Action: Refer to manufacturer



6 - Low Risk (Finding 4)

Item: Manufacturer: Obra

Activity Equipment - Multi Play (Junior)

Risk Level: Surface:

L - Low Risk **Grass Matrix Tiles**



Finding: There are openings leading from platforms in excess of 1.0m in height to steep play elements and no hand supports complying with grip or grasp are provided, in contravention of BS EN 1176 Part 1: 4.2.9.4



Action: Monitor - No remedial work recommended



and checked on a regular basis or consulting with manufacturer on whether a Secondary Safety Device can be fitted



4 - Very Low Risk (Finding 2)



Risk Level:

Finding: There is/are bolt cap covers missing or damaged Action: Replace missing or damaged bolt cap covers on the item

L - Low Risk

6 - Low Risk (Finding 3)



Swings - 2 Bay 1 Flat 1 Basket



Finding: There is some notable evidence of chain wear



Action: Monitor for any further deterioration and replace when 40% worn



10 - Low Risk (Finding 4)



Swings - 2 Bay 1 Flat 1 Basket

Risk Level: Surface:

L - Low Risk **Grass Matrix Tiles**



Finding: The swivel joint is worn and requires replacement Action: Replace

8 6 - Low Risk (Finding 5)

Item: Obra Manufacturer:

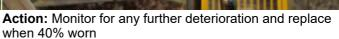
Swings - 2 Bay 1 Flat 1 Basket



L - Low Risk Grass Matrix Tiles



Finding: There is some notable evidence of chain wear





6 - Low Risk (Finding 6)



Finding: The surface has subsided in some areas

Action: Monitor for any further deterioration and repair as required